

Product data sheet Emotron

Variable speed drive FDU48-295-54/ 160KW/ 380-480V

Main Features

- NEW Control panel with Real time clock. Optional Bluetooth communication.
- Available as robust and certified IP54 metal construction or IP20/21 version.
- All drive sizes are delivered with built-in Category C3 EMC-filter as standard. C3 requirements are fulfilled with 80 m motor cable (IP2Y= 25m).
- Soft starts minimize start currents and linear stops prevent water hammer.
- One Emotron FDU can control up to seven pumps/fans without external control systems.
- Energy saving function pauses the motor when it is not required to run to maintain pressure.
- Efficiency is increased by setting the pump to run at full speed at certain intervals to rinse out sludge.
- Temp/Speed controlled fans assures less noise, a more even drive temperature and higher efficiency.
- Load monitor function included as standard.
- Detachable multi-language control panel included as standard. Following languages are supported in the control panel: English, Swedish, Dutch, German, French, Spanish, Russian, Italian, Czech, Turkish and Polish.
- Operation parameters can be set in your process units, for example m3/min. and bar.
- Removable control panel with own memory means it is easy to transfer or copy settings. UL (UL 840) approved version available (not IP2Y).
- Marine (DNV-GL & BV) approved version available (not IP2Y, IP2x).
- Liquid cooled version available for sizes above 90 A



Product data sheet

GENERAL SPECIFICATION

Component name	FDU48-295-54	
Suitable Motor Capacity	160	
Capacity(KW)	160	
Rated Output Current(A)	295	
Maximum Output Current(A)	354	
Input Voltage Range(V)	Three-phase 230~480V, 50/60Hz	
Allowable Voltage Fluctuation	-15%~ +10%	
Output Voltage range(V)	Three-phase 0~480V	
Mains Frequency (Hz)	45 to 65	
Output Switching Frequency (kHz)	3	
Input Power Factor (%)	0.95	
Environmental conditions		
Nominal ambient temperature	0°C - 40°C (32°F- 104°F)	
Atmospheric pressure	86–106 kPa (12.5 - 15.4 PSI)	
Relative humidity		
according to IEC 60721-3-3	Class 3K4, 595% and no condensing	
Contamination,	No electrically conductive dust allowed. Cooling air must be clean	
according to IEC 60721-3-3	and free from corrosive materi-als. Chemical gases, class 3C2	
	(coated boards 3C3). Solid particles, class 3S2.	
Component name	VFX48-2K5-54	
Vibrations	According to IEC 60068-2-6, Sinusoidal vibrations:	
	10 <f<57 (0.00295="" 0.075="" ft)<="" hz,="" mm="" td=""></f<57>	
	57 <f<150 (0,035="" 1g="" hz,="" oz)<="" td=""></f<150>	
Alter	0.4000 (0.0000 (0.000 (0.000 (0.000 (0.000 (0.000 (0.000 (0.000 (0.000 (0.000 (0.000 (0.000 (0.000 (0.000 (0.000 (0.000 (0.000 (0.000 (0.000 (0.000 (0.000 (0.000 (0.000 (0.000 (0.000 (0.000 (0.000 (0.000 (0.000 (0.000 (0.000 (0.000 (0.000 (0.000 (0.000 (0.000 (0.000 (0.000 (0.000 (0.000 (0.000 (0.000 (0.000 (0.000 (0.000 (0.000 (0.000 (0.000 (0.000 (0.000 (0.000 (0.000 (0.000 (0.000 (0.000 (0.000 (0.000 (0.000 (0.000 (0.000 (0.000 (0.000 (0.000 (0.000 (0.000 (0.000 (0.000 (0.000 (0.000 (0.000 (0.000 (0.000 (0.000 (0.000 (0.000 (0.000 (0.000 (0.000 (0.000 (0.000 (0.000 (0.000 (0.000 (0.000 (0.000 (0.000 (0.000 (0.000 (0.000 (0.000 (0.000 (0.000 (0.000 (0.000 (0.000 (0.000 (0.000 (0.000 (0.000 (0.000 (0.000 (0.000 (0.000 (0.000 (0.000 (0.000 (0.000 (0.000 (0.000 (0.000 (0.000 (0.000 (0.000 (0.000 (0.000 (0.000 (0.000 (0.000 (0.000 (0.000 (0.000 (0.000 (0.000 (0.000 (0.000 (0.000 (0.000 (0.000 (0.000 (0.000 (0.000 (0.000 (0.000 (0.000 (0.000 (0.000 (0.000 (0.000 (0.000 (0.000 (0.000 (0.000 (0.000 (0.000 (0.000 (0.000 (0.000 (0.000 (0.000 (0.000 (0.000 (0.000 (0.000 (0.000 (0.000 (0.000 (0.000 (0.000 (0.000 (0.000 (0.000 (0.000 (0.000 (0.000 (0.000 (0.000 (0.000 (0.000 (0.000 (0.000 (0.000 (0.000 (0.000 (0.000 (0.000 (0.000 (0.000 (0.000 (0.000 (0.000 (0.000 (0.000 (0.000 (0.000 (0.000 (0.000 (0.000 (0.000 (0.000 (0.000 (0.000 (0.000 (0.000 (0.000 (0.000 (0.000 (0.000 (0.000 (0.000 (0.000 (0.000 (0.000 (0.000 (0.000 (0.000 (0.000 (0.000 (0.000 (0.000 (0.000 (0.000 (0.000 (0.000 (0.000 (0.000 (0.000 (0.000 (0.000 (0.000 (0.000 (0.000 (0.000 (0.000 (0.000 (0.000 (0.000 (0.000 (0.000 (0.000 (0.000 (0.000 (0.000 (0.000 (0.000 (0.000 (0.000 (0.000 (0.000 (0.000 (0.000 (0.000 (0.000 (0.000 (0.000 (0.000 (0.000 (0.000 (0.000 (0.000 (0.000 (0.000 (0.000 (0.000 (0.000 (0.000 (0.000 (0.000 (0.000 (0.000 (0.000 (0.000 (0.000 (0.000 (0.000 (0.000 (0.000 (0.000 (0.000 (0.000 (0.000 (0.000 (0.000 (0.000 (0.000 (0.000 (0.000 (0.000 (0.000 (0.000 (0.000 (0.000 (0.000 (0.000 (0.000 (0.000 (0.000 (0.000 (0.000 (0.000 (0.000 (0.000 (0	
Altitude	0–1000 m (0 - 3280 ft) with derating 1%/100 m (328 ft) of	
Chayaga tayan ayatuya	rated current	
Storage atmosphoric programs	-20 to +60 °C (-4 to + 140 °F)	
Storage atmospheric pressure Storage relative humidity according	86–106 kPa (12.5 - 15.4 PSI) Class 1V4 may 0504 and no condensing and no formation of ica	
to IEC60721-3-1	Class 1K4, max. 95% and no condensing and no formation of ice.	
to 1EG007 21-3-1		
Basic I/O Data		
Control signal inputs: Analogue (differen	ntial) 4 channels	
Analogue voltage/current	0-±10 V/0-20 mA via switch	
Max. input voltage	+30 V	
Input impedance	20 kΩ (voltage), 250 Ω (current)	
Resolution	11 bits + sign	
Hardware accuracy	0.5% type + 1 ½ LSB fsd	
Non-linearity	1½ LSB	
Digital inputs: 8 channels		
Input voltage	High >9 VDC, Low<4 VDC	
Max. input voltage	+30 VDC	
Input impedance	<3.3 VDC: 4.7 kΩ , ≥3.3 VDC: 3.6 kΩ	
•		



Product data sheet

Signal delay	≤8 ms	
Control signal outputs: Analogue, 2 channels		
Output voltage/current	0-10 V/0-20 mA via software setting	
Max. output voltage	+15 V @5 mA cont.	
Short-circuit current (∞)	+15 mA (voltage) +140 mA (current)	
Output impedance	10 Ω (voltage)	
Resolution	10 bit	
Maximum load impedance for current	500 Ω	
Hardware accuracy	1.9% type fsd (voltage), 2.4% type fsd (current)	
Offset	3 LSB	
Non-linearity	2 LSB	
Digital outputs: 2 channels		
Output voltage	High>20 VDC @50 mA, >23 VDC open	
	Low<1 VDC @50 mA	
Short-circuit current (∞)	100 mA max (together with +24 VDC)	
Relays, 3pcs		
Contacts	0.1 - 2 A/Umax 250 VAC or 42 VDC	
Reference voltages		
+10 VDC	+10 VDC @10 mA short-circuit current +30 mA max	
-10 VDC	-10 VDC @10 mA	
+24 VDC	+24 VDC short-circuit current +100 mA max (together with Digital Outputs)	

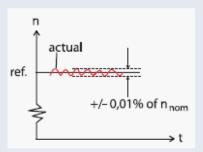




PERFORMANCE

Control performance for Emotron VFX 2.0 (Speed)

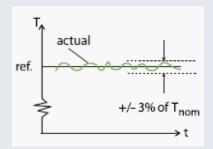
Speed control static accuracy (linearity):



Closed loop = 0.01% of n_{nom} . Open loop = 0.1% of n_{nom} .

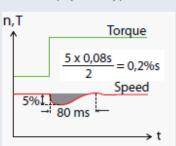
Control performance for Emotron VFX 2.0 (Torque)

Torque control static accuracy (linearity):

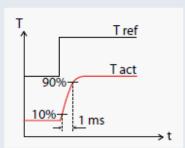


Closed loop: <3% of T_{nom}
Open loop: <3% for speeds 10 - 100% of rated, and <10% at zero speed (% of n_{nom}).

Speed Control dynamic accuracy (impact drop):



Closed loop = 0.2%sec (100% load step) Open loop = 0.4%sec (100% load step) Torque control dynamic accuracy:



Closed and open loop: 100% torque step rise time = 1 ms.

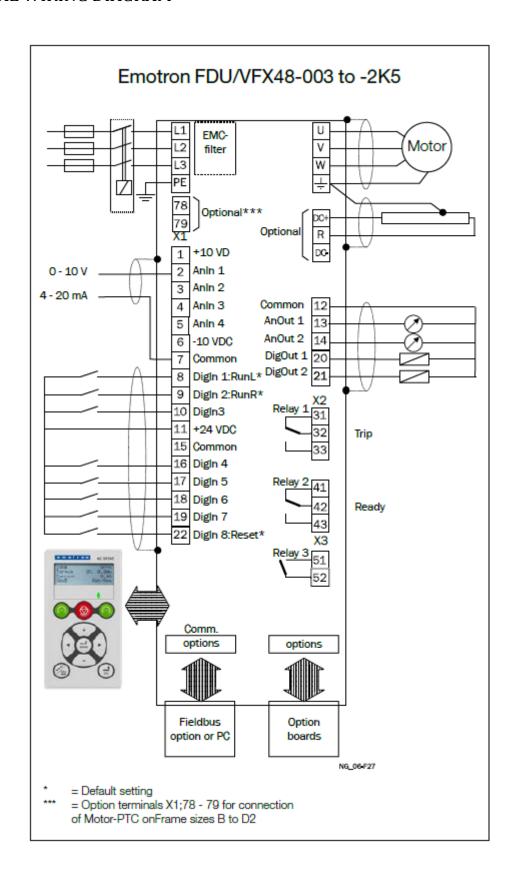
Control performance for Emotron FDU 2.0 (V/Hz)

Speed control accuracy = approximately 1% of nnom (slip frequency). Torque accuracy = approximately 5% of Tnom (20 - 100% speed).





GENERAL WIRING DIAGRAM







X1	Name:	Function (Default):
1	+10V	+10 VDC Supply voltage
2	AnIn 1	Speed reference
3	AnIn 2	Not Used
4	AnIn 3	Not Used
5	AnIn 4	Not Used
6	-10V	-10VDC Supply voltage
7	Common	Signal ground
8	DigIn 1	RunL
9	DigIn 2	RunR
10	DigIn 3	Not Used
11	+24VDC	+24VDC Supply voltage
12	Common	Signal ground
13	AnOut 1	Min speed to max speed
14	AnOut 2	0 to max torque
15	Common	Signal ground
16	DigIn 4	Not Used
17	DigIn 5	Not Used
18	DigIn 6	Not Used
19	DigIn 7	Not Used

X1	Name:	Function (Default):
20	DigOut 1	Ready
21	DigOut 2	Brake/No trip
22	DigIn 8	Reset
X2	Name:	
31	N/C 1	Relay 1 Output= Trip.
32	COM 1	Active when the AC drive is
33	N/O 1	in a Trip condition. The N/C is opened when the relay is active (valid for all relays). The N/O is closed when the relay is active (valid for all relays).
41	N/C 2	Relay 2 Output= Ready.
42	COM 2	Active when the AC drive is
43	N/0 2	ready to start.
Х3	Name:	Function (Default):
51	COM 3	Relay 3 Output= Not used.
52	N/0 3	

DRIVE DIMENSIONS

(Hx Wx D): preliminary 950x 345x 314 (mm).

